

# **Technical Data**

April 2018

Engine	Alternator	Generator	r Model
Cummins KTA38-G1	Leroy-Somer LSA 49.3 M8	FB875X-C / Open	TCM875XC / Silent

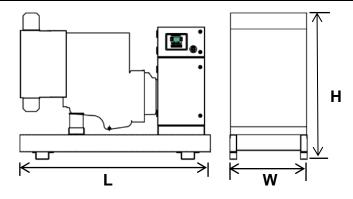
60U=/4000rnm	3-Phase	Power Factor	<b>Emissions</b>		
60Hz/1800rpm	3-Filase	Factor Cos Φ = 0.8	N/A		

RATINGS	Prime F	ower	Standby	y Power	Rated Current	Fuel Consumption @100% Load		
RATINGS	(PR	P)	(E	SP)	Amps			
Voltage (V)	kWe	kVA	kWe	kVA	(A)	L/h		
380/220	700	875	770	963	1329.5	198.0		
440/254	700	875	770	963	1148.2	198.0		
220/127	700	875	770	963	2296.3	198.0		
230/132	700	875	770	963	2196.5	198.0		



## Key Features:

- High efficient water cooled diesel engine.
- Single bearing with brushless alternators (Class H, with AVR).
- Radiator with pressure cap and drain point.
- Fully guarded engine-driven fan.
- Fully welded steel skid base with lifting holes and fork lift legs.
- Integral fuel tank with filler cap and gauge (≤650kVA).
- Heavy duty rubber anti-vibration mountings.
- 12V or 24V maintenance free starter battery and connecting cables.
- Separate engine-driven battery charging alternator.
- Spin on oil and fuel filters and dry type air filter element.
- Industrial silencer (15dBA reduction) supplied loose.
- Auto start control system with LCD show.
- Battery charger provided.
- Main line 3P circuit breaker.
- Rigorous factory test wiring with IEC standard.
- Operation & Maintenance manual & Wiring diagrams.
- Wide range of optional extra features available.



Overall Dimensions & Weights - Open Set									
Length (L)-mm:	4200								
Width (W)-mm:	1700								
Height (H)-mm:	2400								
Dry Weight-kg:	7600								

Ratings: All three phase generator sets are rated at 0.8 power factor. All single-phase generator sets are rated at 0.8 or 1.0 power factor.

Prime Power: Available continuously at variable load in lieu of commercially purchased power for an unlimited number of hours per year accordance with ISO8528-1, and an overload of 10% permitted for one hour in every twelve hours of operation in accordance with ISO 3046-1.

Standby Power: Emergency Standby Power in variable load applications in accordance with ISO8528-1 in the event of a utility power failure.

No overload available for this service as relevant alternators are peak continuous rated at 27 °C.

TIDE Power reserves the right to change the design or specifications without notice and without any obligation or liability.

Engine			C	Cummins KTA38-G1			
		Units	Prime	Standby			
	Frequency	Hz	60				
	Engine Speed	r/min					
	Cylinders / Type		12 cyl / 60° Vee	e / 4-stroke			
0 1	Aspiration		Turbocharged,	Aftercooled			
	Governor Type		Electronic G	overnor			
General Performance	Bore / Stroke	mm	159/15	59			
Performance	Displacement	Litres	38				
	Compression Ratio		14.5:	1			
	Piston Speed	m/s	9.5				
	Brake Mean Effective Pressure	kPa	1351	1488			
	Engine Power	kWm	769	847			
	Fuel Consumption at 110% Prime Power	Litres/hour	203				
	Fuel Consumption at 100% Prime Power	Litres/hour	198				
Fuel System	Fuel Consumption at 75% Prime Power	Litres/hour	143				
	Fuel Consumption at 50% Prime Power	Litres/hour	102				
	Fuel Consumption at 25% Prime Power	Litres/hour	63				
	Standard Fuel Tank Capacity	Hours / Litres	N/A				
	Maximum Intake Air Restriction with Heavy Duty						
	- With Clean Filter Element	kPa					
Air System	- With Dirty Filter Element	kPa	6.23				
	Intake Air Flow	Litres/s	1204	1298			
	Maximum Back Pressure	kPa	10				
Exhaust	Exhaust Outlet Size	mm	152				
System	Exhaust Gas Flow	Litres/sec.	3141	3439			
	Exhaust Gas Temperature	°C	479	491			
	Total Oil System Capacity	Litres	135.1				
0:1 0: t	Oil Pan Capacity - Low	Litres	87.1				
Oil System	Oil Pan Capacity - High	Litres	113.6				
	Maximum Oil Temperature	°C	121				
	Coolant Capacity - Engine Only	Litres	123.8	3			
Cooling	Standard Thermostat (Modulating) Range	°C	82-93	3			
System	Maximum Allowable Top Tank Temperature	°C	100	104			
	Electrical System Voltage	V	24				
Electric	Battery		Maintenance-free				
System	Connecting Cables		Auailab	ole			
_	Radiated Heat to Ambient	kW	118	129			
Energy	Heat Rejection to Coolant	kW	471	519			
Balance	Heat Rejection to Exhaust	kW	N/A	N/A			

Δlternator	60Hz/1800rpm

		Units	
	Manufacture / Brand		Leroy-Somer
	Model		LSA 49.3 M8
	Coupling / No. of Bearings		Direct / Single Bearing
	Phase / Poles		3-Phase / 4-Pole
	Power Factor		Cos Φ = 0.8
General Data	AVR Regulation		Yes
General Data	Voltage Regulation		± 0,5 %
	Insulation Class		Н
	Drip Proof		IP23
	Excitation		AREP
	Altitude	m	≤1000
	Overspeed	min <sup>-1</sup>	2250

Controller Model / ComAp	EC 2.0 /	EC 3.0 /	EC 4.0 /	EC 5.0 /		
Sondoner Moder/ ComAp	Nano Plus	AMF20	AMF25	IG-NT		
Controller Photos	Attributed to the state of the	Intellitie" our 20	Intellite and the control of the con	InteliGen"		
Standard Supply	×	•	0	0		
/iewable Parameters						
Phase Voltage	×	3	3	3		
Current	Instrumentation	•	•	•		
requency	•	•	•	•		
Active Power	×	•	•	•		
Reactive Power	×	•	•	•		
Apparent Power	×	•	•	•		
Power Factor	×	•	•	•		
Electric Energy Metering	X	•	•	•		
Generator Protection						
Abnormal Voltage	•	•	•	•		
Over-current Warning	×	•	•	•		
Over current Protection	•	•	•	•		
Over Frequency Protection	•	•	•	•		
hort Circuit Protection	MCCB / ●	MCCB / ●	MCCB / ●	MCCB / ●		
Engine Figure						
Dil Pressure	•	•	•	•		
Vater Temperature	•	•	•	•		
Fuel Meter / Fuel Sensor	●/○	•/0	●/○	●/○		
Speed	•	•	•	•		
Battery Voltage	•	•	•	•		
Elapsed Time	•	•	•	•		
	-					
Engine Protection				_		
ow Oil Pressure Warning	×	•	•	•		
ow Oil Pressure Protection	•	•	•	•		
High Temperature Warning	×	•	•	•		
ligh Temperature Protection	•	•	•	•		
Overspeed Warning	×	•	•	•		
Overspeed Protection	×	•	•	•		
lternator Charger	•	•	•	•		
Functions	_	_	_			
Remote Start	•	•	•	•		
MF (Auto Main Failure)	•	•	•	•		
Programmable Intput	•	•	•	•		
Programmable Output	•	•	0	•		
xpand Module	X	0	0	0		
Communication Function	X	0	0	●/ RS232 / 485		
Communication Port	USB	0	0	RS232 / 485		
AN	•	X	•	•		
ervice Indicate	X	×	•	•		
ault History	•	•	•	•		
en-Gen Synchronising	×	×	×	•		

Remark:

Standard Supply

O Available as Optional

x Not Available

## Enclosure / Canopy

"Ensure a quieter life with our sound attenuation system." Features:

## **Extremely Rugged & Highly Corrosion Resistant Construction**

- Body made from 2.0mm sheet steel components with powder coating
- Built-in fuel tank integrated into the skid-mount base for your option.
- Excellent design and craftmanship
- Compact structure and longer service life
- Residential silcencer to make sure the sound level and installed on top.
- Zinc alloy with black powder coated locks and hinges and proven to withstand corrosive conditions.

## Easy Commissioning and Maintenance

- Separate & Standing control room at end side, easy reachable electrical power connections to the inside busbar.
- Side doors allowing 180° opening rotation .
- Radiator fill access through cover in canopy roof.
- Lube oil drain and radiator drain.
- Manual lube oil pump for your option.

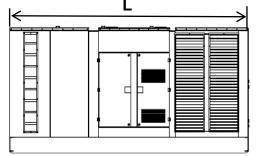
## Security and Safety

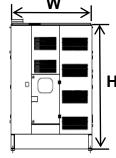
- Earth leakage protection.
- 60mm non-inflammable sponge inside.
- Control panel viewing window in a lockable access door.
- Emergency stop button mounted on canopy exterior.
- Fuel fill and battery can only be reached via lockable access doors.
- Exhaust piping enclosed by aluminum silicate cotton for operator safety
- Efficient management of cooling air to avoid high water temperature,
   reliable operation under harshest conditions.



#### Transportability

- Lifting points on top to move genset easily.
- Fork lift legs provided and easy to loose to fix the genset.





Overall Dimensions & Weight & Noice										
Dimensions Weight Noice Level Base Tank @100% Lo										
( L x W x H ) mm	kg	dB(A) at 7m	Hours	Litres						
5900x2000x2500	10500	≤85	N/A	N/A						

Tide Power offers not only a changeover switch but also an integrated mains detection and switch system for your 24 Hour Power Protection. The system enables automatic start-up and operation of the generating set in the event of a mains power failure, overvoltage or loss of a mains automatic re-transfer once it come back.

#### System Advantages

- Automatically transfer and re-transfer load from main power to gen-power without operator intervention.operation (Both automatic and manual).
- ATS Controller (AMF function), seamless integration with AMF25
- Available from 32 4000A, better protection for 4 pole switch.
- Available in standard, bypass isolation and service-entrance configurations.
- Configurable in open, closed and programmed transition operating modes.
- Designed to interface seamlessly with TIDE POWER generators and switchgear.
- Drip proof IP42 enclosure.
- Easy installation: wall-mounted & floor standing
- Comes fully loaded with the technology to do the job.

## 50/60 Hz, 32-4000 Amps

Rated Current	Amps	32	63	80	100	125	160	200	250	300	315	400	630	800	1000	1250	1600	2000	2500	3200	4000A
	Chinese	×	Α	×	Α	×	В	×	С	×	×	С	С	D	D	D	D	E	E	E	×
Breaker Type	ABB	В	В	×	В	В	В	В	В	×	С	С	D	D	D	D	D	Е	Е	×	×
	Socomec	×	В	В	В	В	В	×	В	×	×	С	D	D	D	D	Е	E	E	E	Е

Dimensions: mm

A: 400×200×500

Genset:

B: 500×300×650

C: 600×400×1200

D: 800×600×1400

E: 1000×800×1600

## Optionals (All depends)

# Materials & Miscellaneous

- Ÿ Marine class painting and other special painting
- Ÿ Standard accoustic enclosure genset
- Ÿ Extended warranty
- Ÿ Extended factory test
- Ÿ Additional sensors
- Ÿ Off road trailer type
- Ÿ Standard ATS
- Ÿ Mounted fire extinguisher
- Ÿ Additional vibration isolation
- Ÿ Wooden case packaging
- Ÿ Tide Power tool kit
- Ÿ Additional operation manual
- Ÿ Nylon canvas wrapped packaging
- Yon shelf for double stack shipping
- Ÿ Water jacket heater
- Additional CE features selection.

## **Custom-Made solutions**

### Genset:

#### Materials & Miscellaneous

- Ön road trailer (EU) type
- Ÿ Rental type genset
- Ÿ Mining type genset
- Ÿ Marine type genset
- Ÿ High temp. Radiator for silenttype genset
- Ÿ EPA series gensets

## Optionals (All depends)

## **Custom-Made solutions**

**Cooling System** 

Diesel Engine/ Baseframe Mounted Accessories:

Ÿ Anti-erosion radiator for silent type genset

Ÿ Remote cooling tower with heat exchanger

Ÿ Remote radiator with heat exchanger

## Diesel Engine/ Baseframe Mounted Accessories:

## **Cooling System**

- Ÿ Engine heat guards
- Ÿ Low coolant level alarm & shutdown (Depends on engine series)
- Ÿ High temp. & Anti-erosion radiator upgrade for open type genset
- Ÿ 50% antifreeze @-36°C

# **Filters**

**Exhaust** 

Fuel & Oil

- Bulk base fuel tank

- Bunded base fuel tank

- Mounted heavy duty air filter

Ÿ Mounted heavy duty air filter

#### **Filters**

- Ÿ Extra air filters for time-maintenance
- Double heavy duty air filters
- Ÿ Extra fuel filters for time-maintenance
- Ÿ Extra oil filters for time-maintenance

#### **Exhaust**

- Ÿ Residential silencer for open type genset
- Ÿ Stainless steel silencer and kits
- Heat protection guard

## Fuel & Oil

- Ÿ Separated / External fuel tank
- Ÿ Water fuel separator
- Ÿ 3 way fuel valve
- Ÿ Manual bypass valve
- Ÿ Lub oil make up tank
- Yub oil drain pump
- Ÿ Fuel level sensor
- Ÿ Fuel cooler
- Ÿ Automatic remote fuel supply with fuel level switch
  - & low fuel level alarmshutdown.
- Coolant heater 220/240V
- Ÿ Lub-oil heater for severe cold weather

## Starting & Charging

Ÿ None

## Starting & Charging

- Ÿ Bulk starting battery -17°C below
- Ÿ Battery removal switch
- Ÿ Battery heater

## **Control System & Power Termination:**

### **Control System & Breakers**

- Ÿ Different functional modules with
- Tide Easycon refer to other table
- Ÿ Mounted audible and visable llighting
- Ÿ Control panel cover (80kva or below)
- Ÿ Motorized circuit breaker 3 Poles
- Ÿ Motorized circuit breaker 4 Poles
- Ÿ ACB 3 Poles
- Ÿ MCCB 4 poles
- Ÿ Different breaker brands, like ABB etc
- Ÿ Leakage protection switch

#### Control System & Power Termination:

### **Control System & Breakers**

- Ÿarious standard sockets mounted outside the enclosure

## Optionals (All depends)

#### **Custom-Made solutions**

Brushless Alternator:

#### Brushless Alternator:

# Ÿ 12 Lead stator (change voltage depends)

- Knterchangeable S.A.E flanges and drive discs
- Ÿ Convenient filters on air inlets and outlets
- Ÿ Coastal type [] Alternator painting color Ÿ.M.G or auxiliary
- Ÿ AREP for Leroy-Somer only
- Ÿ Shunt trip
- Ÿ Exterior potentiometer
- Ÿ Auxiliary contacts and double bearing
- Änti-condensation heater
- Ÿ Stator thermal protection
- Ÿ Quadrature droop kits

## Enclosure & Canopy:

## Weather protective & Sound proof

- Super silent enclosure
- Ÿ Weather proof enclosure
- Flat sponge sound absorber enclosure
- Forous sheet with rockwool sound absorber enclosure

- Ÿemperature rise class F Marine type alternator P upgrade MV

## Enclosure & Canopy:

#### Weather protective & Sound proof

- ŸR series
- ISO 20ft containerized
- Ÿ ISO 40ft containerized
- Stainless steel locks and hinges

Please refer to Tide Power sales department for full details of the above options.

#### Warranty

Tide Power distributor, dealer, or authorized representative performs startup within 6 months of the date of shipment from the factory, warranty coverage will begin on the startup date (Register the startup date to Tide with in 6 month is essential and can be enforced). This warranty does not apply to malfunctions caused by damages, unreasonable use, misuse, repair or service by unauthorized persons, or normal wear and tear.

#### **Warranty Coverage**

Generators used to commercial utility source: One (1) year or 1000 hours (whichever occurs first) from date of shipment from the factory or registered startup date.